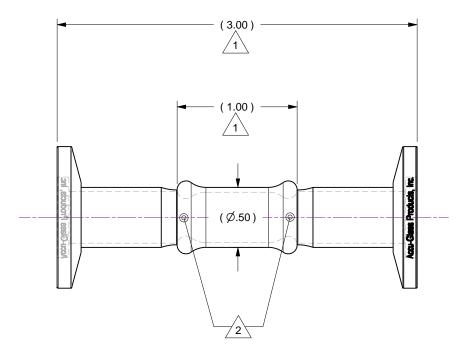
2 3 4

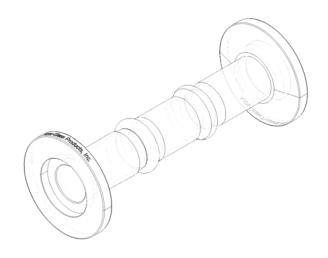
Notes

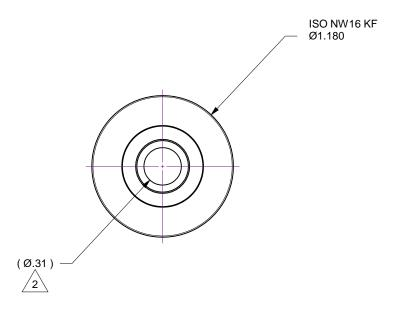
 \*\*\* Although a highly specialized technology, glass-to-metal sealing and fabrication is more of an art than a science. As such, glass dimensions are nominal and only provided for reference. Note that glass lengths, diameters, and/or wall thicknesses can vary significantly from part to part. For example, glass adapter lengths can vary by as much as +/- 0.13 inch (3.3mm)\*\*\*

2. Glass-to-metal interface diameter is smaller than that of metal or glass tube IDs. Objects inserted through this region must not exceed a 0.31 inch diameter.



Rev.	Description	Date	Made By	Approval
Α	Initial Release			





Accu-Glass Products Inc. 25047 Anza Drive Valencia, CA 91355 T 818-365-4215 F 818-365-7074 www.accuglassproducts.com

## UNCONTROLLED WEB DRAWING

Proprietary and Confidential
The information contained in this drawing is the sole
property of Accu-Glass, Products Inc. Any reproduction,
in part or as whole, without the written permission of
Accu-Glass Products, Inc., is strictly prohibited.

.XX ± .010

.XXX ± .005

Angles  $\pm~0.5^{\circ}$ 

Finish 63Ra

Approved

	Material Borosilcate Glass, 7052	Title Glass Adapter, Double-Ended, 1/2" 7052-Kovar, NW16 K					F	
	Tolerances.	1	-					
	unless otherwise specified	Drawn by Lig	Ligeti		044050		Rev.	1
,	.X ± . 030	Date	5/30/2018	No.	211058		Α	

Sheet